

NAME:	TEACHER:
CLASS & SECTION:	DATE:

Use the grid to draw the other side of the Christmas tree:



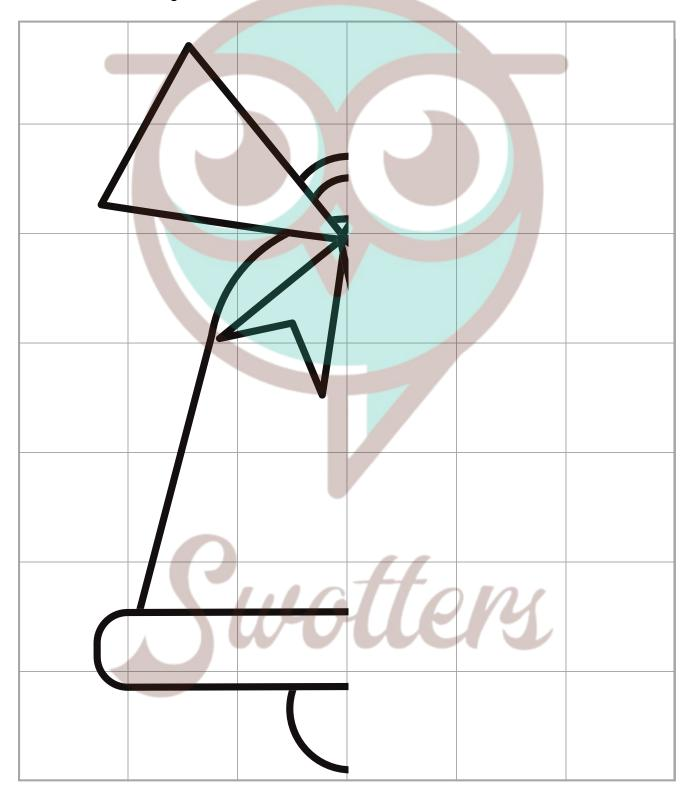
NAME:	TEACHER:
CLASS & SECTION:	DATE:

Use the grid to draw the other side of the gingerbread man:




NAME:	TEACHER:
CLASS & SECTION:	DATE:

Use the grid to draw the other side of the Christmas bell:




NAME:	TEACHER:
CLASS & SECTION:	DATE:

Use the grid to draw the other side of the Christmas star:



NAME:	TEACHER:
CLASS & SECTION:	DATE:

Use the grid to draw the other side of the reindeer:



NAME:	TEACHER:
	

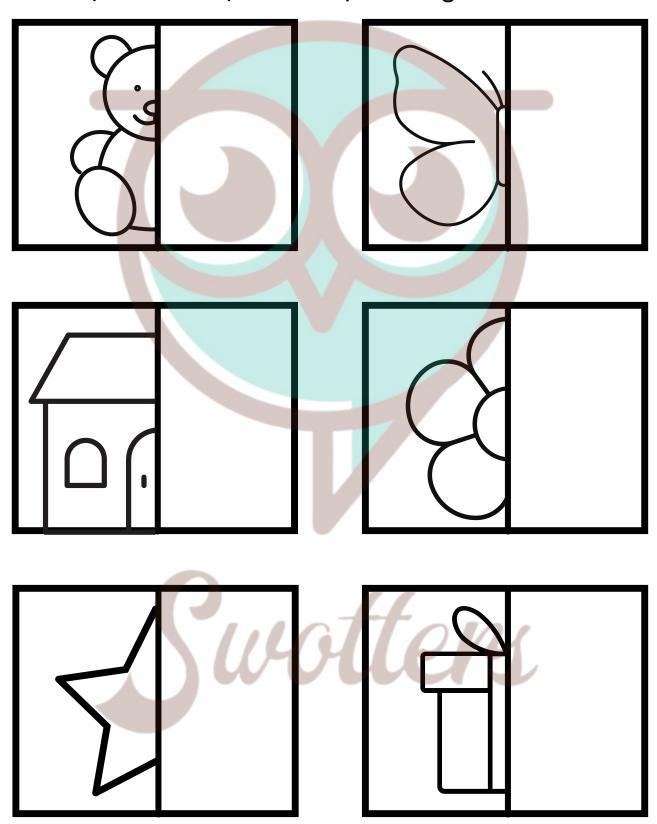
CLASS & SECTION: DATE:



NAME:	TEACHER:
CLASS & SECTION:	DATE:


SYMMETRY

Complete these pictures by drawing the other half.




NAME:	TEACHER:
CLASS & SECTION:	DATE:

Use the grid to draw the other side of the butterfly:




NAME:	TEACHER:
CLASS & SECTION:	DATE:

Use the grid to draw the other side of the flower:




NAME:	TEACHER:
CLASS & SECTION:	DATE:

Use the grid to draw the other side of the rocket:



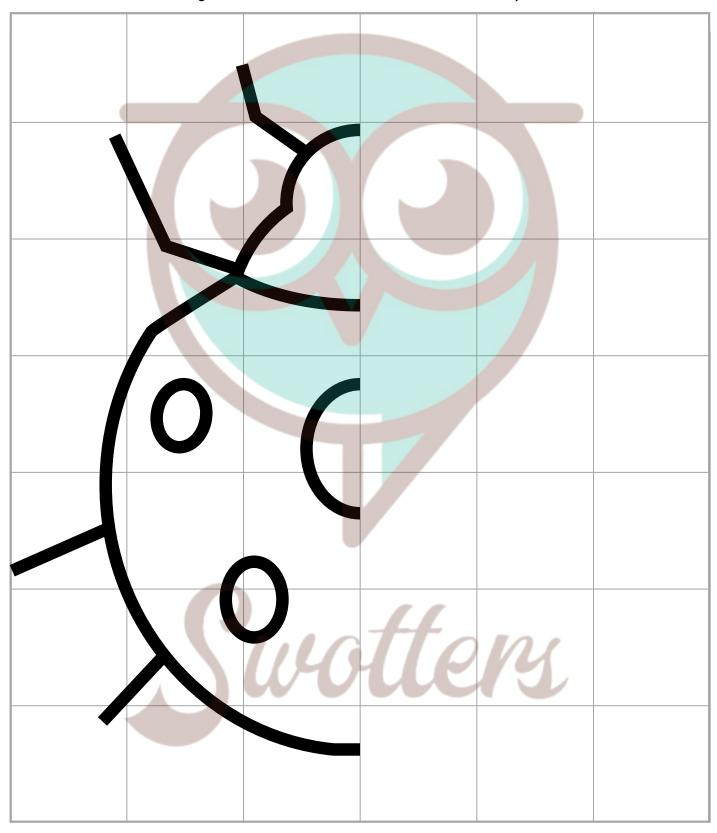
NAME:	TEACHER:
CLASS & SECTION:	DATE:

Use the grid to draw the other side of the bee:




NAME:	TEACHER:
CLASS & SECTION:	DATE:

Use the grid to draw the other side of the lady beetle:




NAME:	TEACHER:
CLASS & SECTION:	DATE:

Use the grid to draw the other side of the teddy bear:




NAME:	TEACHER:
CLASS & SECTION:	DATE:

Use the grid to draw the other side of the wasp:




NAME:	TEACHER:
CLASS & SECTION:	DATE:

Use the grid to draw the other side of the Pilgrim's hat:




NAME:	TEACHER:
CLASS & SECTION:	DATE:

Use the grid to draw the other side of the pumpkin:



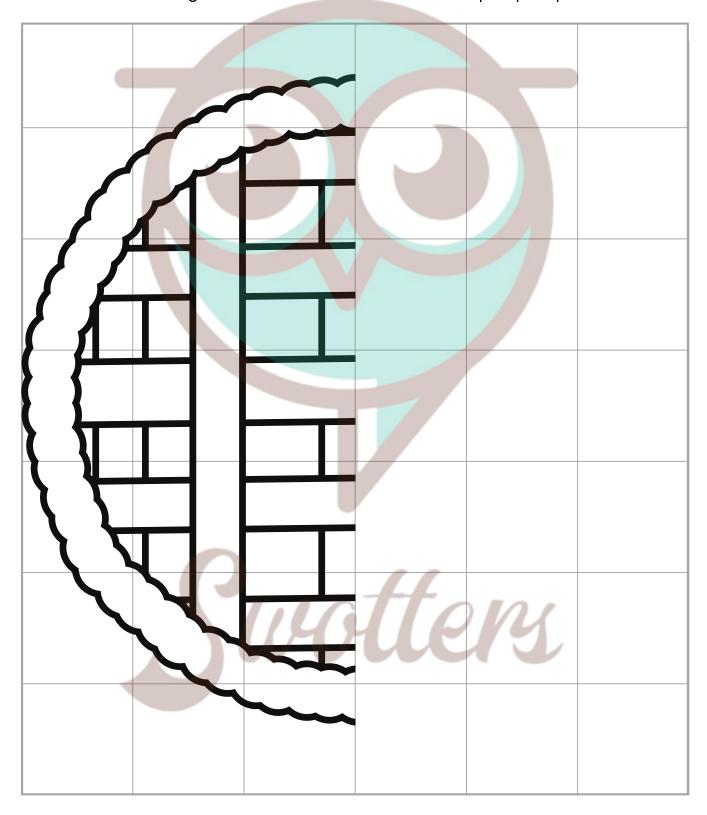
NAME:	TEACHER:
CLASS & SECTION:	DATE:

Use the grid to draw the other side of the maple leaf:




NAME:	TEACHER:
CLASS & SECTION:	DATE:

Use the grid to draw the other side of the pumpkin pie:




NAME:	TEACHER:
CLASS & SECTION:	DATE:

Use the grid to draw the other side of the witch:



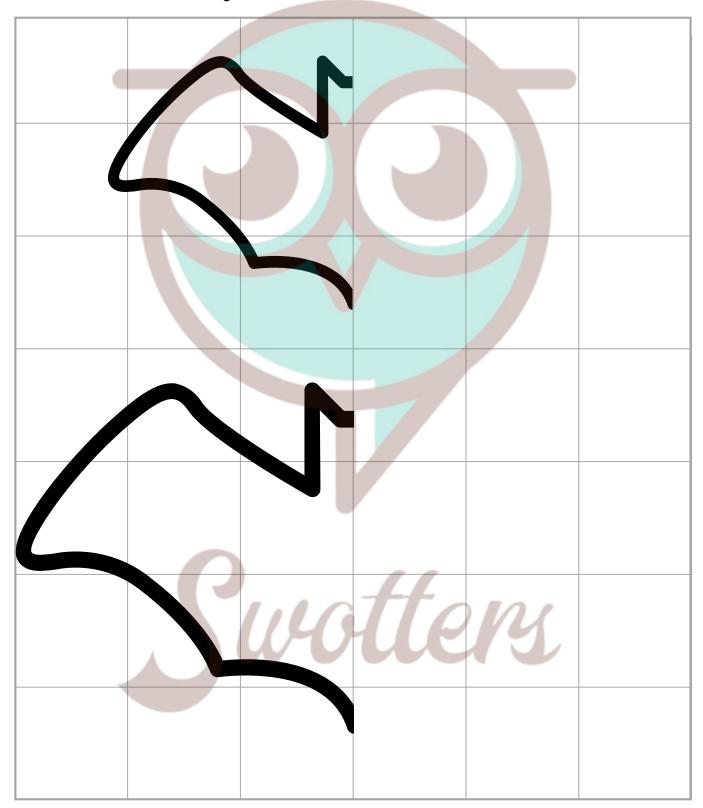
NAME:	TEACHER:
CLASS & SECTION:	DATE:

Use the grid to draw the other side of the pumpkin:




NAME:	TEACHER:
CLASS & SECTION:	DATE:

Use the grid to draw the other side of the bats:



NAME:	TEACHER:
CLASS & SECTION:	DATE:

Use the grid to draw the other side of the ghost:



NAME:	TEACHER:
CLASS & SECTION:	DATE:

Living Things Symmetry

Inquiry question: What are the external features of living things?

Draw the other half of each living thing:



NAME:	TEACHER:
CLASS & SECTION:	DATE:

Symmetry

Colour only the pictures that are symmetrical:

