
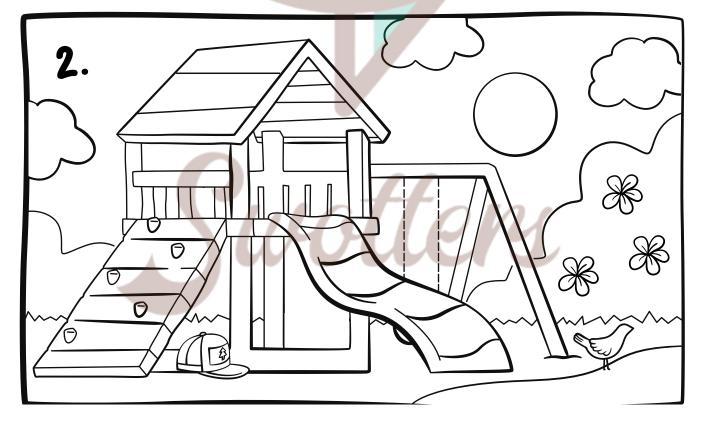
NAME:	TEACHER:
CLASS & SECTION:	DATE:

## SPOT THE DIFFERENCE



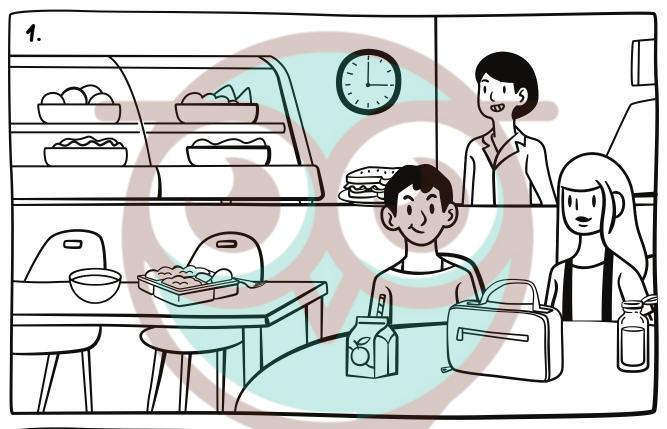


NAME:		TEACHER:	
	<del>.</del>		

DATE:

CLASS & SECTION:

## SPOT THE DIFFERENCE







NAME:	TEACHER:

CLASS & SECTION: DATE:

#### SPOT THE DIFFERENCE

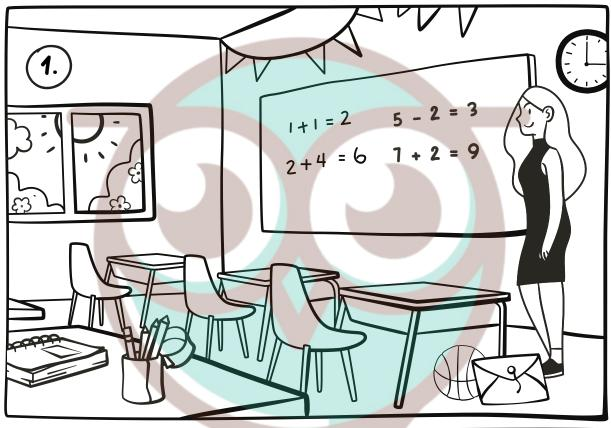




NAME:	T	EACHER:	

CLASS & SECTION: DATE:

#### **SPOT THE DIFFERENCE**

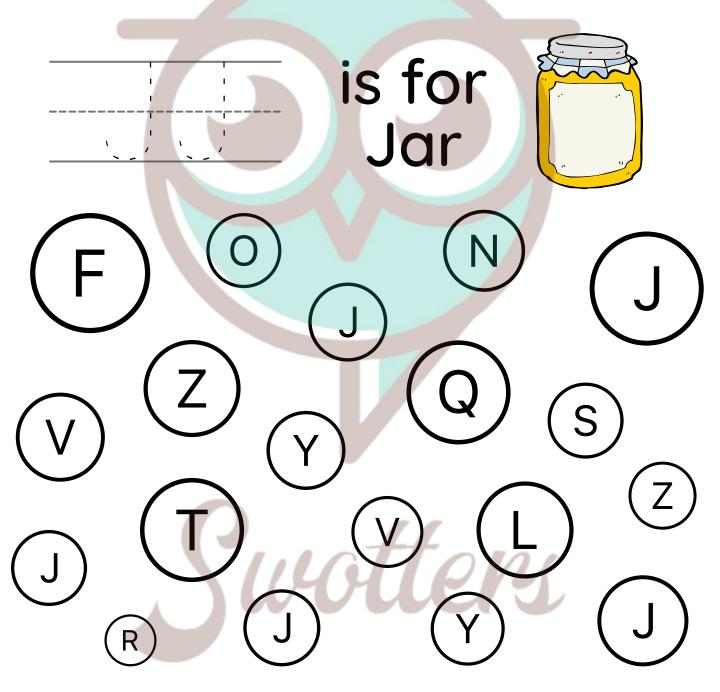




NAME:	TEACHER:	
CLASS & SECTION:	DATE:	

# FIND THE LETTERS.

DIRECTIONS: TRACE THE LETTERS. THEN COLOR THE CIRCLES THAT HAVE THE LETTER YOU TRACED.



NAME:	TEACHER:	
CLASS & SECTION:	DATE:	

# The Odd One Out

Cross out the one that is different in each row



NAME:	TEACHER:	

CLASS & SECTION:

DATE:

## Odd One Out


Circle the fruit that looks different in each row.



NAME:	TEACHER:	
CLASS & SECTION:	DATE:	

# Same or different?

Cross out the toy that is different from the rest.




NAME:	TEACHER:
CLASS & SECTION:	DATE:

### READ, FIND, & COLOR

-AN

Read the words below, then find and color the picture. Mark the words with an "x" as you find it.

can	☐ fan	□van
man	pan	□ ran




NAME:	TEACHER:
CLASS & SECTION:	DATE:

### READ, FIND, & COLOR

-AT

Read the words below, then find and color the picture. Mark the words with an "x" as you find it.



NAME:	TEACHER:	
CLASS & SECTION:	DATF.	

## Things in the Kitchen

CIRCLE EACH ITEM AS YOU FIND IT



NAME:	TEACHER:
CLASS & SECTION:	DATE:

#### **SAME OR DIFFERENT**

Color the pictures in each box that are the same.





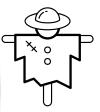






























NAME:	TEACHER:
CLASS & SECTION:	DATE:

### THIS OF THAT

Circle your preference in each of the following, then share your answers with a friend. Discuss your similarities and differences.

