
CLASS & SECTION:

TEACHER:

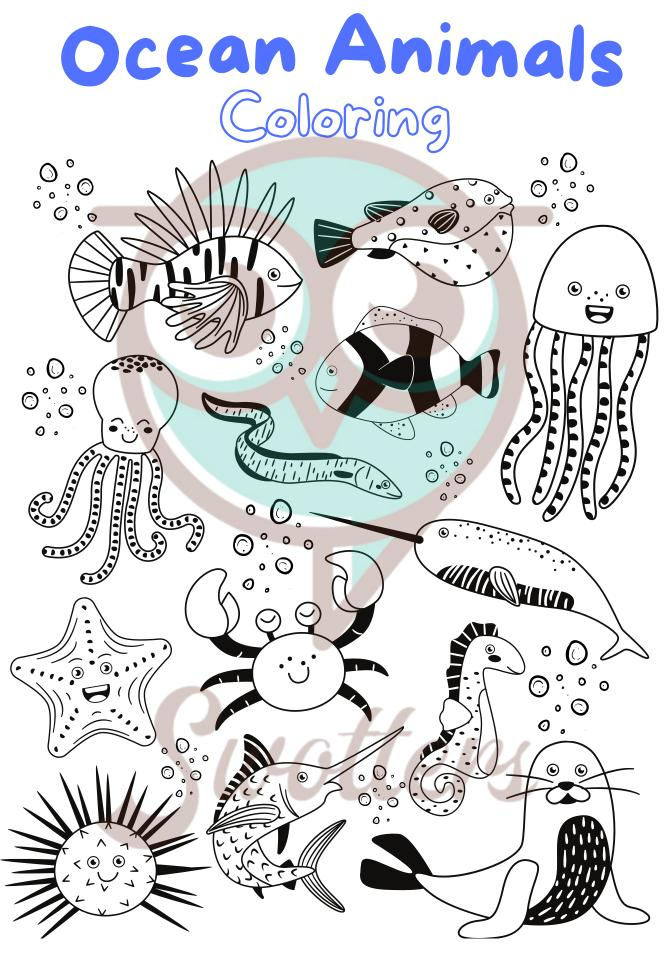
DATE:



CLASS & SECTION:

TEACHER:

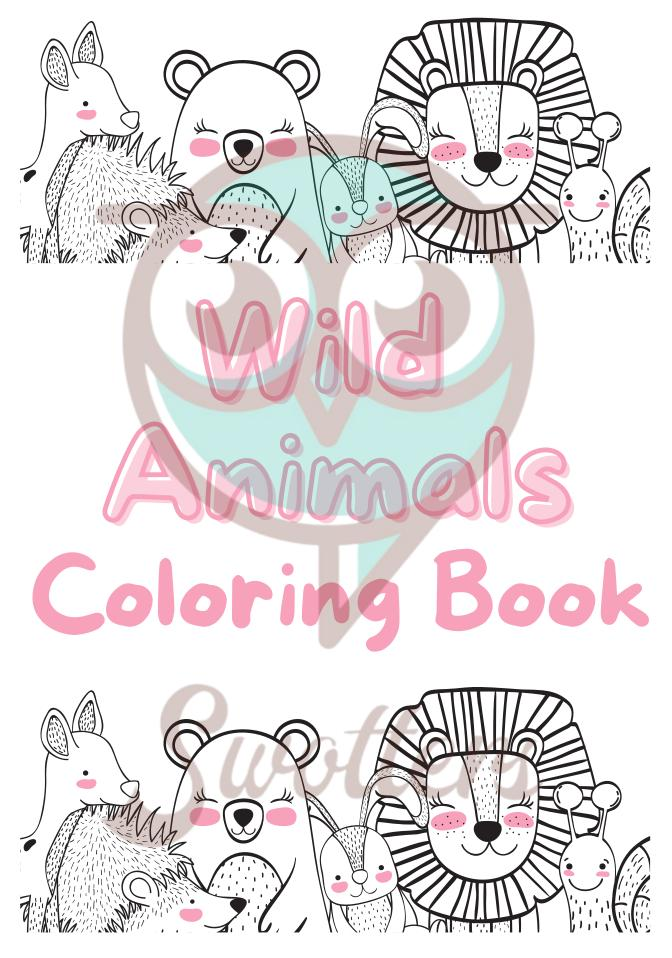
DATE:



			_	
N	Λ	M	F	٠
1 1	F	1 1 1	ᄂ	•

TEACHER:

DATE:



TEACHER:

DATE:



TEACHER:

DATE:



TEACHER:

DATE:



TEACHER:

DATE:



TEACHER:

DATE:



TEACHER:

DATE:



TEACHER:


DATE:



			_	
N	iΛ	M	Ŀ٠	
1 1	~	1 V I	∟.	

TEACHER:

DATE:



TEACHER:

DATE:



TEACHER:

DATE:



TEACHER:


DATE:



CLASS & SECTION:

TEACHER:

DATE:



TEACHER:

DATE:



TEACHER:


DATE:



CLASS & SECTION:

TEACHER:


DATE:




			_	
	Λ	M	F	٠
1 1	F	IVI	ᄂ	•

TEACHER:

DATE:






CLASS & SECTION:

TEACHER:

DATE:



TEACHER:

DATE:

CLASS & SECTION:

Ο

NAME:



Color the animals according to the instructions below.

- color the animal without legs orange
- color the animal that croaks green
- color the largest animal brown
- color the slowest animal purple
- color the smallest animal yellow
- color the other animals pink

